
# MAGCELL®

Pulsating electromagnetic fields for the relief of osteoarthritis pain and sensory neurotoxicities



TECHNOLOGY FOR THERAPY

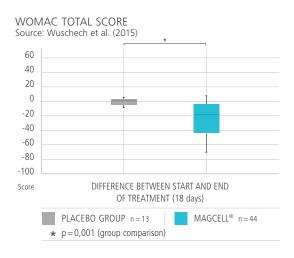


### MAGCELL® ARTHRO

### Pain-alleviating and movement-promoting effect for osteoarthritis

MAGCELL® ARTHRO significantly improves general symptoms (WOMAC total score) and individual scores for pain, stiffness and daily activity in osteoarthritis (ARC criteria II and III). The therapy can be applied several times daily as a complementary treatment without side effects and may thus help to reduce intake of pain medication.

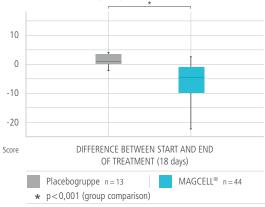
Special features, technical data and standard accessories are identical to Magcell® Microcirc



In a randomised controlled study on the effect of MAGCELL® ARTHRO for knee arthritis with osteoarthritis level 2.8  $\pm$ 0.8 (American College of Rheumatology criteria) at the primary clinical end point (WOMAC total score) median increase of 0.7 P (non-significant) was recorded in the placebo group between T0 and T1 (18 days), yet in the MAGCELL®-group a significant local decrease of 21.8 P. During the study no undesirable incidents or side effects occurred related to therapy.








The WOMAC individual scores for pain, stiffness and daily activity also resulted in significant local improvements in the MAGCELL®-group compared to a slight median increase (non-significant) in the placebo group. A highly significant result (p < 0.001) in favour of the MAGCELL®-group was recorded for the individual parameter pain reduction compared to the placebo in the difference between the beginning and end of treatment.

## MAGCELL® MICROCIRC

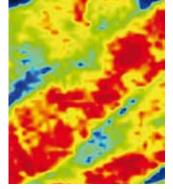
Blood flow stimulation and reduction of sensory neurotoxicities in cytostatic-induced polyneuropathy

MAGCELL® MICROCIRC can positively influence symptoms of neurotoxicities like sensory ataxia, neuropathy and neuropathic pain symptoms (especially CIPN I-IV) on hands and feet as a result of chemotherapy. Moreover a significant increase in nerve conductivity speed (ulnar nerve) was achieved by the treatment.

BLOOD FLOW STIMULATION Source: Funk et al. (2014)



1. Control (without MAGCELL<sup>®</sup> MICROCIRC)



2. Two minutes after treatment with MAGCELL® MICROCIRC

MAGCELL® MICROCIRC significantly increases micro-circulation (p < 0.001) while nitric oxide (NO) has a blood vessel dilatory effect. The authors recommend the therapy for clinical situations where an improvement in micro circulation is identified, like for instance in the case of chronic tissue repair.

### **TECHNICAL DATA**

Protection class	Internal power supply	
Power supply	2 x 1.5 V R6 alkaline batteries	
Magnetic field strength max.	200 mT	
Treatment duration	MAGCELL® ARTHRO 2.5 min.	
Treatment duration	MAGCELL® MICROCIRC 5 min.	
Dimensions (W x H x D)	83 x 152 x 25 mm	
Weight	0.21 kg	

### STANDARD ACCESSORIES

[2]	Batteries
[1]	Metal case
[1]	Operating instructions



### SPECIAL FEATURES

Electrode-free electrotherapy
Electrode-free electrotherapy for therapists and patients
Pulsating electromagnetic fields (PEMF)

Field strength more than 1000 gauss

Effective treatment concept due to repeatable short-treatment periods

Through-textile treatment (even through shoes)

### **GENERAL FEATURES**

Very easy one-button operation	1
Battery-driven	
Optical and acoustic function co	ontrol
Automatic switch-off at the end	d of the therapy period

### MAGCELL®

ADDRESS	PHONE	E-MAIL
PHYSIOMED ELEKTROMEDIZIN AG Hutweide 10	+49 (0) 91 26 / 25 87-0	info@physiomed.de
91220 Schnaittach	FAX	WEB
Germany	+49 (0) 91 26 / 25 87-25	www.physiomed.de
		ate chi
DEALER MARK / STAMP		



TECHNOLOGY FOR THERAPY